ISTOXX® EUROPE 600 SD-KPI INDEX

Index description

The iSTOXX® Europe 600 SD-KPI Index is based on the STOXX® Europe 600 Index. It aims to closely track the STOXX® Europe 600 Index. This is achieved by over- or underweighting index components compared to the underlying index. The weighting mechanism is based on Sustainable Development Key Performance Indicators (SD-KPIs).

Key facts

»The integration of SD-KPIs in the STOXX® Europe 600 Index leads to the iSTOXX® Europe 600 SD-KPI Index, which in turn facilitates investors to closely track the leading European benchmark. The low tracking error allows for hedging through STOXX® Europe 600 Index futures and options.

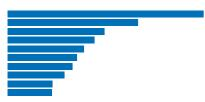
»The three SD-KPIs environmental, social and governance (ESG) indicators are important and material for business performance in different sectors. SD-KPI Standards have been developed by SD-M® GmbH in cooperation with the German Federal Environment Ministry and global investors and analysts, who manage EUR 2 trillion in assets.

»SD-KPI Standards have been developed by SD-M® GmbH supported by the German Federal Environment Ministry, global investors and analysts who influence EUR 2 trillion in assets, as well as the Sustainability Accounting Standards Board (SASB).

Descriptive statistics

Index	Market	cap (EUR bn.)		Co	mponents	(EUR bn.)	Compone	ent weight (%)	Turnover (%)
	Full	Free-float	Mean	Median	Largest	Smallest	Largest	Smallest	Last 12 months
iSTOXX Europe 600 SD-KPI Index	14,334.2	11,408.2	19.4	7.4	337.5	0.4	3.0	0.0	7.7
STOXX Europe 600 Index	12,264.1	9,706.4	16.2	6.3	337.5	0.5	3.5	0.0	2.9

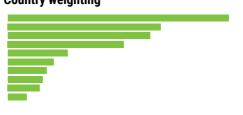
Supersector weighting (top 10)



- 17.6% Health Care 11.7% Industrial Goods & Services
- 8.7% Food, Beverage & Tobacco 7.8% Banks 6.9% Technology

- 6.2% Energy 5.8% Consumer Products & Services 5.1% Insurance
- 4.0% Utilities
- 4.0% Chemicals

Country weighting



24.4% Great Britain 16.9% France

- 15.7% Switzerland 12.8% Germany 6.6% Netherlands
- 5.0% Sweden 4.3% Denmark 3.8% Spain
- 3.5% Italy 2.1% Finland

Risk and return figures¹

Index returns					Return (%)			Anı	nualized ret	turn (%)
	Last month	YTD	1Y	3Y	5Y	Last month	YTD	1Y	зү	5Y
iSTOXX Europe 600 SD-KPI Index	7.6	-7.7	-1.4	24.9	36.6	N/A	N/A	-1.4	7.8	6.5
STOXX Europe 600 Index	7.8	-7.9	-2.1	23.7	35.3	N/A	N/A	-2.1	7.4	6.3
Index volatility and risk		Annualized volatility (%) Annualized Sharpe ra					pe ratio ²			
iSTOXX Europe 600 SD-KPI Index	17.3	21.0	18.0	20.4	17.4	N/A	N/A	-0.1	0.4	0.4
STOXX Europe 600 Index	17.7	21.2	18.1	20.6	17.5	N/A	N/A	-0.1	0.4	0.4
Index to benchmark		Correlation Tracking error					error (%)			
iSTOXX Europe 600 SD-KPI Index	1.0	1.0	1.0	1.0	1.0	0.5	0.4	0.4	0.4	0.4
Index to benchmark		Beta Annualized information ra					ition ratio			
iSTOXX Europe 600 SD-KPI Index	1.0	1.0	1.0	1.0	1.0	-3.8	1.0	1.7	0.8	0.5

¹ For information on data calculation, please refer to STOXX <u>calculation reference guide</u>

(EUR, gross return), all data as of Jul. 29, 2022



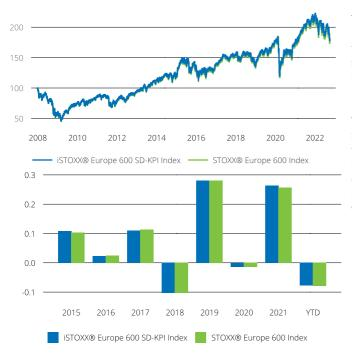
² Based on EURIBOR1M

ISTOXX® EUROPE 600 SD-KPI INDEX

Fundamentals (for last 12 months)

Index	Price/earnings incl. negative		Price/earnings excl. negative		Price/ book	Dividend yield (%) ³	Price/ sales	Price/ cash flow
	Trailing	Projected	Trailing	Projected	Trailing	Trailing	Trailing	Trailing
iSTOXX Europe 600 SD-KPI Index	13.5	12.7	12.6	12.5	1.8	3.1	1.3	14.0
STOXX Europe 600 Index	13.4	12.5	12.5	12.3	1.8	3.0	1.3	12.5

Performance and annual returns4



Methodology

The iSTOXX® Europe 600 SD-KPI Index covers all components of the STOXX® Europe 600 Index. SD-KPI Standards identify three SD-KPIs as being material for business performance in a specific sector. Taking these three SD-KPIs per sector, all companies in the universe are evaluated and a SD-KPI Total Score is calculated for each company. The SD-KPI Total Scores are provided by SD-M® GmbH.

The SD-KPI Total Score provides the basis for the new component weight: All SD-KPI Total Scores are put into five intervals. Every interval provides a value for over or underweighting, i.e. -50%, -25%, 0%, 25%, 50%. Based on the respective interval in which the component belongs, a weighting cap factor is calculated. The detailed methodology, including calculation formula and full requirements, can be found in our rulebook: www.stoxx.com/indices/rulebooks.html

Versions and symbols

Index		ISIN	Symbol	Bloomberg	Reuters
Gross Return	EUR	CH0321938505	SXXGRSDM		.SXXGRSDM
Gross Return	EUR	CH0321938505	SXXGRSDM		.SXXGRSDM
Net Return	EUR	CH0321938463	SXXRSDM		.SXXRSDM
Net Return	EUR	CH0321938463	SXXRSDM		.SXXRSDM
Net Return	EUR	CH0321938463	SXXRSDM		.SXXRSDM
Price	EUR	CH0321938323	SXXPSDM		.SXXPSDM
Price	EUR	CH0321938323	SXXPSDM		.SXXPSDM
Price	EUR	CH0321938323	SXXPSDM		.SXXPSDM
Gross Return	USD	CH0321938562	SXXGVSDM		.SXXGVSDM
Gross Return	USD	CH0321938562	SXXGVSDM		.SXXGVSDM

 $Complete\ list\ available\ here: www.stoxx.com/data/vendor_codes.html$

Quick facts

Weighting	Free-float market cap
Cap factor	Based on SD-KPI Score
No. of components	600
Review frequency	Quarterly
Calculation/distribution	Price (EUR, USD): realtime (every 15seconds)
Calculation hours	Realtime: 9:00 am 6:00 pm CET
Base value/base date	100 as of Jan. 31, 2011
History	Available daily back to Dec. 21, 2007
Inception date	Apr. 25, 2016

To learn more about the inception date, the currency, the calculation hours and historical values, please

CONTACT DETAILS

STOXX customer support | P +41 43 430 7272 | customersupport@stoxx.com | https://qontigo.com/support/

DISCLAIMER

STOXX, Deutsche Boerse Group and their licensors, research partners or data providers do not make any warranties or representations, express or implied, with respect to the timeliness, sequence, accuracy, completeness, currentness, merchantability, quality or fitness for any particular purpose of its index data and exclude any liability in connection therewith. STOXX, Deutsche Boerse Group and their licensors, research partners or data providers are not providing investment advice through the publication of indices or in connection therewith. In particular, the inclusion of a company in an index, its weighting, or the exclusion of a company from an index, does not in any way reflect an opinion of STOXX, Deutsche Boerse Group or their licensors, research partners or data providers on the merits of that company. Financial instruments based on the STOXX® indices, DAX® indices or on any other indices supported by STOXX are in no way sponsored, endorsed, sold or promoted by STOXX, Deutsche Boerse Group or their licensors, research partners or data providers.

BACKTESTED PERFORMANCE

This document contains index performance data based on backtesting, i.e. calculations of how the index might have performed prior to launch if it had existed using the same index methodology and based on historical constituents. Backtested performance information is purely hypothetical and is provided in this document solely for information purposes. Backtested performance does not represent actual performance and should not be interpreted as an indication of actual performance.

CUSTOMIZATION

The index can be used as a basis for the definition of STOXX® Customized Indices, which can be tailored to specific client or mandate needs. STOXX offers customization in almost unlimited forms for example in terms of component selection, weighting schemes and personalized calculation methodologies.

³ gr. div. yield is calculated as gr. return index return minus price index return

⁴ STOXX data from Dec. 21, 2007 to Sep. 30, 2022

(EUR, gross return), all data as of Jul. 29, 2022

ISTOXX INDICES